
INDIAN SCHOOL AL WADI AL KABIR DEPARTMENT OF EVS (2023 – 2024)	
LESSON: Producing Food RESOURCE PERSON: Ms. Batul Saifee	WORKSHEET 1
NAME:C	CLASS: V SEC: DATE:
I. Fill in the blanks to complete the statements.	
1 and are s	prayed by the farmer on the standing crop to
protect it from diseases.	
 The harvested grains are packed in gunny bags and transported to godowns known as or 	
3. Farmers use chemicals called	_ to destroy weeds.
4. Plants like rice and chillies are grown by the method called	
5. Ploughing the soil helps in the growth of	and worms in the soil.
6 is the harvest festival of Punjab.	
II. Given below are the steps in the journey of food. Number the steps correctly in order from the field to our home.	
a) The mature crops are harvested.	
b) Food grains are packed and stored in silos.	
c) Prepartion of the soil.	
d) Use of manure and fertilisers.	
e) Selling of food grains by shopkeepers.	
f) Irrigation of the field.	
g) Sowing of seeds.	
h) The grains are threshed and winnowed.	
i) We buy food grains from shopkeepers.	
j) Crops are protected from pests and diseases.	
k) Transporting of packed food to wholesaler.	

III. Observe the pictures given below carefully and answer the questions given




alongside.

1. a. Rajesh supplies water to his field with the method of irrigation

shown in the picture alongside. Name this method of irrigation.

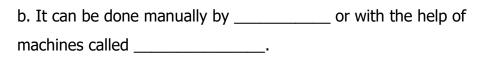
b. Why should irrigation be done properly ?



2. In the picture alongside, what is Rajesh spraying on the crops and why ?




3. a. Name the agricultural activity shown in the picture.





- 4. a. Name of the place shown in the picture.
- b. Why are the clean and dried food grains stored here?



5. What are the advantages of ploughing the field?